
## Weatherproof While-in-Use Covers







# Easy-to-Install Weatherproof While-in-Use Covers. Beat the clock. Beat the weather.

They install in less than a minute.

They shrug off the worst weather.

They meet new requirements for receptacles in outdoor wet locations per 2008 NEC Section 406.8(B)(1). And a few basic models cover dozens of

applications, simplifying your

inventory. Now, P&S Flush-Mount
While-In-Use Covers provide both
an easy way to meet Code
requirements and an exceptionally
neat, unobtrusive appearance –
with minimal (about 1 inch) protrusion

from a finished wall surface.

- One-piece box and cover design provides fast, easy installation
- Accepts standard TP wall plates and devices for virtually any application
- One catalog style installs easily in most exterior wall types
- Corner hinge for either vertical or horizontal mounting without field modifications
- Easy-opening, one-finger latch
- Factory-installed cord-opening gasket to keep water and insects out

### Installs without device removal!

Just loosen mounting screws; no need to completely remove device.



Slide on a cover; no fumbling with a gasket because it's factory installed!

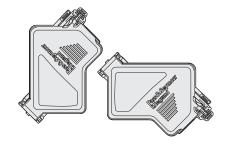


Retighten screws; snap in the appropriate device plate. That's all there is to it!



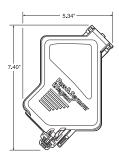
## Installs either vertically or horizontally!

Versatile and convenient –
this unique design locates hinges
and cord outlets in
corners so covers install either
vertically or horizontally!
No worries about having
the right cover.

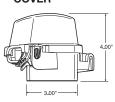


#### Weatherproof While-In-Use Covers Single and Two Gang

SINGLE GANG, SINGLE GANG SHALLOW, SINGLE GANG DEEP COVERS



#### SINGLE GANG COVER



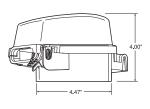
#### SINGLE GANG SHALLOW COVER

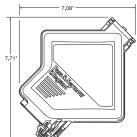


#### SINGLE GANG DEEP COVER

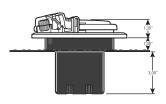


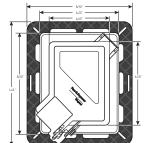
#### **TWO GANG COVER**





#### SINGLE GANG FLUSH MOUNT





| Catalog<br>Number                                | Color                            | Device Plates Provided                                                            | Plate<br>Width |
|--------------------------------------------------|----------------------------------|-----------------------------------------------------------------------------------|----------------|
| Single Gang                                      |                                  |                                                                                   |                |
| WIUC10G<br>WIUC10C<br>WIUC10W                    | Gray<br>Clear<br>White           |                                                                                   | 2%"            |
| Single Gang Shallow                              |                                  |                                                                                   |                |
| WIUC10SG<br>WIUC10SC<br>WIUC10SW                 | Gray<br>Clear<br>White           |                                                                                   | 2%"            |
| Single Gang Deep                                 |                                  |                                                                                   |                |
| WIUC10DG<br>WIUC10DC<br>WIUC10DW                 | Gray<br>Clear<br>White           |                                                                                   | 2%"            |
| Single Gang Flush Mount                          |                                  |                                                                                   |                |
| WIUFC10S<br>WIUFC10SQC<br>WIUFC10W<br>WIUFC10WQC | Smoke<br>Smoke<br>White<br>White | TP Decorator Plate Included – Accepts Any<br>Standard Configuration TP Wall Plate | 2¾"            |
| Two Gang                                         |                                  |                                                                                   |                |
| WIUC20G<br>WIUC20C<br>WIUC20W                    | Gray<br>Clear<br>White           |                                                                                   | 2"             |
| Extra Plate Kits                                 |                                  |                                                                                   |                |
| WIU10PK<br>WIU10PKW                              | Gray<br>White                    | Single Gang Plate Kit                                                             | 2%"            |
| WIU20PK<br>WIU20PKW                              | Gray<br>White                    | Two Gang Plate Kit                                                                | 2"             |

#### **Specifications**

- Complies with 2008 NEC<sup>®</sup> Section 406.8(B)(1) for Outdoor Wet Location covers
- Max. cord diameter: .625"

#### **Third Party Compliances**

- UL514D Listed
- cULus Listed
- NEMA 3R Rated

#### **Materials of Construction**

- Body, cover, and plates: polycarbonate
- Gasket: closed cell foam, neoprene blend regular density, UL Rated HBF
- Mounting screws: 302 stainless steel
- Cord flap: 1/16" EPDM

#### **Environmental**

- Meets UL514D flammability requirements
- Meets UL746C requirements for UV resistance
- Meets UL514D requirements for normal and cold-impact resistance



For additional technical or application-specific information — call 800-223-4185 or visit our web site at www.passandseymour.com. We are eager to put our expertise to work for you.

Distributed by:



Pass & Seymour